


The Best Poly Fastener On The Market Today



All Aluminum Self Locking Parts

- 12' Base section and easy to install 1' or 2' top sections.
- No clips to cut poly and no inserts to lose their shape.
- Reusable season after season

Self Shading

- Protects Poly from ultra violet rays
- Prevents harmful heat build-up at critical holding points

Quick and Easy Installation


No special tools required to install or remove



Agra Lock Extrusions




Gable Extrusion for Rigid Endwalls




- •Gable Extrusion provides a weather tight seal between the double poly roof and the rigid glazed gable.
- Attach to end arches.
- •Available flat or factory arched in lengths up to 23'6".

Agra Splice for Poly Endwalls

Agra Splice locks poly end to end.
Attach to mid arches for long roofs.
Attach to end arches for poly gables.
Available for flat or arched installations in lengths up to 23'6"



Hat Splice for Poly Sidewalls



- •Hat Splice locks poly side to side.
- Attach from arch to arch.
- •Will span up to 6'.
- Mounted at eaves it will splice a poly roof and a poly or roll-up sidewall.
- •Available for flat installations in 24' lengths.

